


Ecophon Gedina™ A


Ecophon Gedina™ A has an exposed grid system with each tile individually demountable for easy access to above soffit. Ecophon Gedina™ A is made for applications which require an easy install, suspended ceiling and meet standard functional demands.




SYSTEM RANGE

| 15 | Size, mm | 600x600 | 1200x600 | 1200×1200 |
|----|-----------------|------------|----------|-----------|
| | Connect T15 | • | • | • |
| | Connect T24 | • | • | • |
| | Thickness (THK) | 15 | 15 | 15 |
| | Inst. Diagr. | M118, M237 | M118 | M118 |

24/15









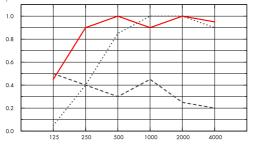
-1/1/~

Acoustic

Sound Absorption:

Test results according to EN ISO 354. Classification according to EN ISO 11654.

 $\alpha_{_{D'}}$ Practical sound absorption coefficient



- ···· Gedina A 15 mm, 50 mm o.d.s.
- Gedina A 15 mm, 200 mm o.d.s.
- --- Gedina A/gamma 15 mm, 200 mm o.d.s.
- o.d.s = overall depth of system

| Frequency Hz | |
|--------------|--|
| | |

| | ТНК | o.d.s. mm | | $lpha_{ m p'}$ Practical sound absorption coefficient | | | | | a | Sound absorption class |
|-------|-----|--------------|--------|---|--------|---------|---------|---------|--------------|------------------------|
| | mm | 0.0.5. 11111 | 125 Hz | 250 Hz | 500 Hz | 1000 Hz | 2000 Hz | 4000 Hz | α_{w} | |
| - | 15 | 50 | 0.05 | 0.40 | 0.85 | 1.00 | 1.00 | 0.90 | 0.70 | С |
| - | 15 | 200 | 0.45 | 0.90 | 1.00 | 0.90 | 1.00 | 0.95 | 1.00 | A |
| gamma | 15 | 200 | 0.50 | 0.40 | 0.30 | 0.45 | 0.25 | 0.20 | 0.30 | D |

| | THK mm | o.d.s. mm | NRC | SAA |
|---|-----------|-----------|------|------|
| | 15 | 50 | 0.80 | |
| - | 15 | 200 | 0.95 | 0.00 |
| - | 15 | 400 | 0.85 | 0.86 |

| ТНК | AC(1.5) | D _{nfw} | CAC dB |
|-----|---|---|--|
| mm | Articulation Class, ASTM E1111, ASTM E1110 | Weighted normalized flanking level difference, ISO 10848-2 | Ceiling Attenuation Class, ASTM 1414, ASTM E413 |
| 15 | 190 | 19 | 19 |

ر ال

Indoor Air Quality

| Certificate / Label | SOR AIR COMP | | |
|------------------------------|--------------|-----------------|--|
| Eurofins Indoor Air Comfort® | IAC Gold | RANIFIED PROPUE | |
| French VOC | A+ | | |

Carbon footprint

| $\mathbb{P}^{\mathbb{Z}}$ | | kg CO2 equiv/m² | Life-cycle stages A1 to C4 from EPD, in conformity with ISO 14025 / EN 15804 |
|---------------------------|----------|-----------------|--|
| | Gedina A | 2,06 | |



Circularity

| Minimum post-consumer recycled content | 46% |
|--|------------------|
| Recyclability | Fully recyclable |



Fire safety

Classification

| intry | | Class | The glass wool core of the tiles is tested and classified of |
|-------|------------|----------|--|
| urope | EN 13501-1 | A2-s1,d0 | non-combustible according to EN ISO 1182. |



Humidity Resistance

Class C, RH 95% and 30°C



Visual appearance

White 500, nearest NCS colour sample S 0500-N, 84% light reflectance.



Cleanability

Daily dusting and vacuum cleaning. Weekly wet wiping.



Accessibility

The tiles are easily demountable. Minimum demounting depth according to installation diagrams.



Installation

Installed according to installation diagrams, installation guides and drawing aid. For information regarding minimum overall depth of system see quantity specification.



System weight

| | kg∕m² | Weight information is indicative and subject to variation. |
|--------------------------------------|-------|--|
| Gedina A | 1,3 | |
| Gedina A + Connect grid system | 2,3 | |
| Gedina A/Gamma | 1,7 | - |
| Gedina A/Gamma + Connect grid system | 2,7 | - |



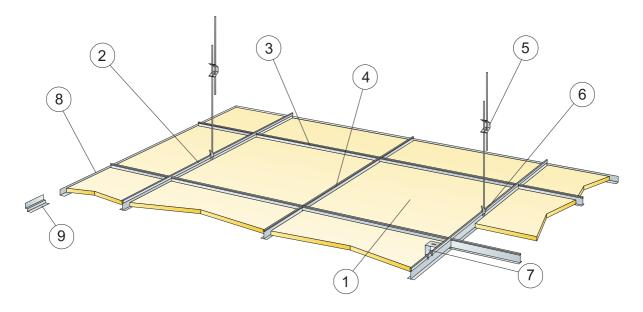
Mechanical properties

See table about Max live load and Min load bearing capacity and Functional demands, Mechanical properties at www.ecophon.com.

CE

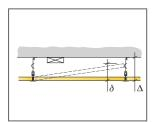
CE

Ecophon ceiling systems are CE marked according to the European harmonized standard EN13964:2014. CE marked construction products are covered by a Declaration of Performance (DOP) which enables customers and users to easily compare performance of products available on the European market.

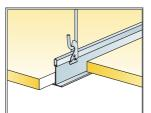


© Ecophon Group

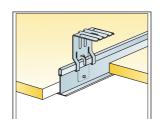
| quantity specification (excl. wastage) | | o Looph | | |
|--|-------------|-------------|-------------|--|
| | Size, mm | | | |
| | 600x600 | 1200×600 | 1200x1200 | |
| 1 Gedina A | 2,8/m² | 1,4/m² | 0,7/m² | |
| 2 Connect T24 or T15 Main runner, installed at 1200 mm centres (max. distance from wall 600 mm, can be extended up to 1200 mm if no live load between Main runner and wall). | 0,9m/m² | 0,9m/m² | 0,9m/m² | |
| 3 Connect T24 or T15 Cross tee, L=1200 mm, installed at 600 mm centres | 1,7m/m² | 1,7m/m² | 0,9m/m² | |
| 4 Connect T24 or T15 Cross tee, L=600 mm | 0,9m/m² | | | |
| 5 Connect Adjustable Hanger, installed at 1200 mm centres (max. distance from wall 600 mm) | 0,7/m² | 0,7/m² | 0,7/m² | |
| 6 Connect Hanger Clip (not to be used in swimming hall environments) | 0,7/m² | 0,7/m² | 0,7/m² | |
| 7 For direct installation: Connect Direct Bracket, installed at 1200 mm centres | 0,7/m² | 0,7/m² | 0,7/m² | |
| 8 Connect Angle Trim, fixed at 300 mm centres | as required | as required | as required | |
| 9 Connect Shadow-line Trim, fixed at 300 mm centres | as required | as required | as required | |
| Δ Min. overall depth of system, with adjustable hanger: 100 mm, with direct bracket: 50 mm | - | | | |
| δ Min. demounting depth: 120 mm (130 mm with 1200x1200) | - | - | - | |
| For luminaire integration in panels use Connect Bridging | - | - | - | |



See Quantity Specification



Suspension with adjustable hanger and clip

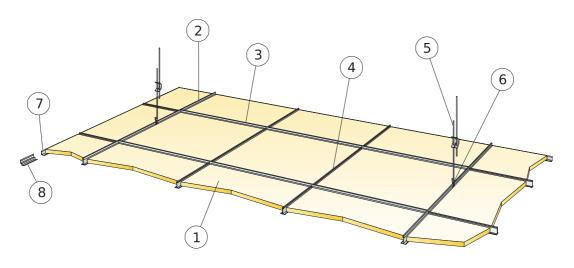


Suspension with direct bracket

| 00x600x15 | load (N) 50 | Min load bearing capacity (N) 160 |
|-------------|----------------|---|
| 200x600x15 | 50 | 160 |
| 200x1200x15 | 50 | 160 |
| | | |
| | | |
| | | |

Live load/load bearing capacity

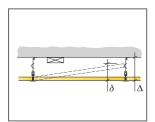
INSTALLATION DIAGRAM (M237) FOR ECOPHON GEDINA A, CONNECT T24 MAIN RUNNER INSTALLED AT 1800 MM CENTRES

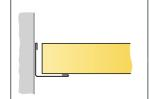


QUANTITY SPECIFICATION (EXCL. WASTAGE)

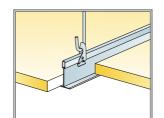
© Ecophon Group

| | Size, mm | | |
|---|-------------|--|--|
| | 600×600 | | |
| l Gedina A | 2,8/m² | | |
| 2 Connect T24 Main runner, installed at 1800 mm centres (max. distance from wall 600 mm, can be extended up to 1200 mm if no live load between Main runner and wall). | 0,56m/m² | | |
| 3 Connect T24 Cross tee, L=1800 mm | 1,7m/m² | | |
| 4 Connect T24 Cross tee, L=600 mm | 1,1m/m² | | |
| 5 Connect Adjustable hanger, installed at 1200 mm centres (max. distance from wall 600 mm) | 0,46/m² | | |
| 5 Connect Hanger clip | 0,46/m² | | |
| 7 Connect Angle trim, fixed at 300 mm centres | as required | | |
| 3 Alt. Connect Shadow-line Trim, fixed c300 | as required | | |
| δ Min. demounting depth: 120 mm | - | | |
| Δ Min. overall depth of system, with adjustable hanger: 100 mm, with direct bracket: 50 mm | - | | |





Straight cut, panel resting on wall trim



Suspension with adjustable hanger and clip

Size, mm Max live Min load bearing load (N) capacity (N) 600x600x15 20 160


Live load/load bearing capacity

See Quantity Specification



Ecophon Gedina[™] E

Ecophon Gedina™ E has a recessed visible grid and a tegular edge design, creating a ceiling with a shadow effect that accentuates each tile and partially conceals the grid system. For applications which require an easy install, suspended ceiling and meet standard functional demands.





Thickness (TH

Inst. Diagr

| Size, mm | 600x600 | |
|-------------|---------|--|
| Connect T15 | • | |
| Connect T24 | • | |

M121, M270, M401

| | 600x60 |
|----|--------|
| | • |
| | • |
| K) | 15 |

1200x600 • •

15

M121, M401





Section of Gedina E system



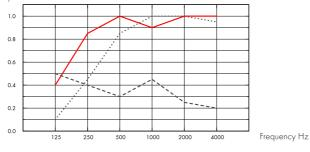
Acoustic



Sound Absorption:

Test results according to EN ISO 354. Classification according to EN ISO 11654, and the single value ratings for Noise Reduction Coefficient, NRC and Sound Absorption Average, SAA according to ASTM C 423.

 $\alpha_{_{D'}}$ Practical sound absorption coefficient



- ···· Gedina E 15 mm, 60 mm o.d.s.
- Gedina E 15 mm, 200 mm o.d.s.
- --- Gedina E/gamma 15 mm, 200 mm o.d.s.
- o.d.s = overall depth of system

| | ТНК | | ${\mathfrak a}_{{ m p}'}$ Practical sound absorption coefficient | | | | | —— $lpha_{ m w}$ Sound absorption cli | | |
|-------|-----|-----------|--|--------|--------|---------|---------|---------------------------------------|-----------------|------------------------|
| | mm | o.d.s. mm | 125 Hz | 250 Hz | 500 Hz | 1000 Hz | 2000 Hz | 4000 Hz | ~~ _w | Sound absorption class |
| - | 15 | 60 | 0.10 | 0.45 | 0.85 | 1.00 | 1.00 | 0.95 | 0.75 | С |
| - | 15 | 200 | 0.40 | 0.85 | 1.00 | 0.90 | 1.00 | 1.00 | 1.00 | A |
| gamma | 15 | 200 | 0.50 | 0.40 | 0.30 | 0.45 | 0.25 | 0.20 | 0.30 | D |

| THK mm | o.d.s. mm | NRC | SAA |
|-----------|-----------|------|------|
| 15 | 60 | 0.85 | 0.86 |
| 15 | 400 | 0.85 | 0.83 |

| тнк | AC(1.5) | D _{nfw} | CAC dB |
|-----|---|---|--|
| mm | Articulation Class, ASTM E1111, ASTM E1110 | Weighted normalized flanking level difference, ISO 10848-2 | Ceiling Attenuation Class, ASTM 1414, ASTM E413 |
| 15 | 190 | 19 | 19 |



Indoor Air Quality

| Certificate / Label | | SOR AIR COMPONIES | |
|------------------------------|----------|-------------------|--|
| Eurofins Indoor Air Comfort® | IAC Gold | REAL FROM | |
| French VOC | A+ | | |

Carbon footprint

| | kg CO2 equiv/m² | Life-cycle stages A1 to C4 from EPD, in conformity with IS 14025 / EN 15804 |
|----------|-----------------|--|
| Gedina E | 2,62 | |



Circularity

| Minimum post-consumer recycled content | 44% |
|--|------------------|
| Recyclability | Fully recyclable |



Fire safety

| Country | | Class | The glass wool core of the tiles is tested and classified as non-combustible according to EN ISO 1182. |
|---------|------------|----------|--|
| Europe | EN 13501-1 | A2-s1,d0 | |



Humidity Resistance

Class C, relative humidity 95% and 30°C, according to EN 13964:2014



Visual appearance

White 500, nearest NCS colour sample S 0500-N, 84% light reflectance.



Cleanability

Daily dusting and vacuum cleaning. Weekly wet wiping.



Accessibility

The tiles are easily demountable. Minimum demounting depth according to installation diagrams.



Installation

Installed according to installation diagrams, installation guides and drawing aid. For information regarding minimum overall depth of system see quantity specification.



System weight

| | kg/m² | W |
|--------------------------------------|-------|---|
| Gedina E | 1,3 | |
| Gedina E + Connect grid system | 2,3 | |
| Gedina E/Gamma | 1,7 | |
| Gedina E/Gamma + Connect grid system | 2,7 | |

Weight information is indicative and subject to variation.

| 5 | 2 |
|---|---|
| k | g |

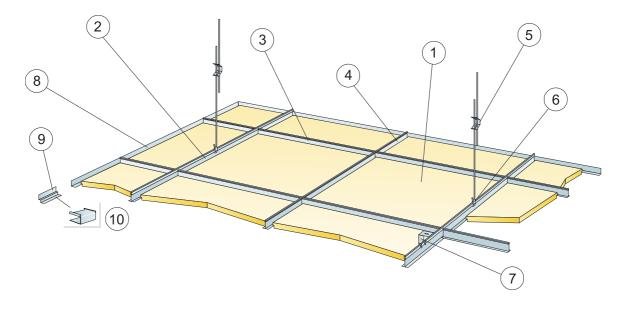
Mechanical properties

See table about Max live load and Min load bearing capacity and Functional demands, Mechanical properties at www.ecophon.com.

CE

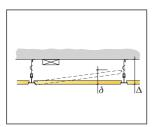
CE

Ecophon ceiling systems are CE marked according to the European harmonized standard EN13964:2014. CE marked construction products are covered by a Declaration of Performance (DOP) which enables customers and users to easily compare performance of products available on the European market.

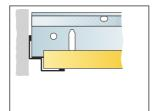


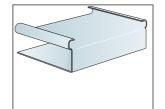
© Ecophon Group

| | | Size, mm | |
|---|---|-------------|-------------|
| | | 600×600 | 1200x600 |
| | Gedina E | 2,8/m² | 1,4/m² |
| 2 | Connect T24 Main runner, installed at 1200 mm centres (max. distance from wall 600 mm, can be extended up to 1200 mm if no live load between Main runner and wall). | 0,9m/m² | 0,9m/m² |
| } | Connect T24 Cross Tee, L=1200 mm, installed at 600 mm centres | 1,7m/m² | 1,7m/m² |
| Ļ | Connect T24 Cross tee, L=600 mm | 0,9m/m² | - |
| | Connect Adjustable Hanger, installed at 1200 mm centres (max. distance from wall 600 mm) | 0,7/m² | 0,7/m² |
|) | Connect Hanger Clip (not to be used in swimming hall environments) | 0,7/m² | 0,7/m² |
| , | For direct installation: Connect Direct Bracket, installed at 1200 mm centres | 0,7/m² | 0,7/m² |
| 3 | Connect Angle Trim, fixed at 300 mm centres | as required | as required |
|) | Connect Shadow-line Trim, fixed at 300 mm centres | as required | as required |
| 0 | Connect E-plug (for Connect Shadow-line Trim) | as required | as required |
| | Δ Min. overall depth of system, with adjustable hanger: 110 mm, with direct bracket: 60 mm | - | - |
| | δ Min. demounting depth: 120 mm [130 mm with 1200x1200] | - | - |
| | For luminaire integration in panels use Connect Bridging | - | - |



See Quantity specification






 Size, mm
 Max live load (N)
 Min load bearing capacity (N)

 600x600x15
 30
 160

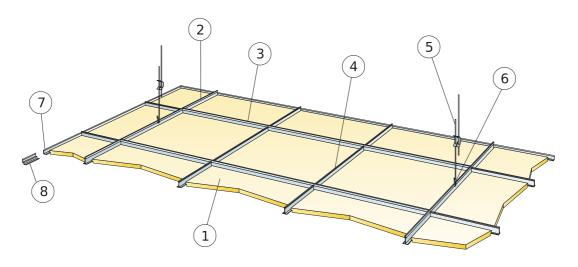
 1200x600x15
 30
 160

Straight cut, panel resting on shadow-line trim.

Connect E-plug

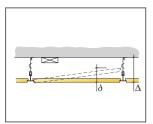


INSTALLATION DIAGRAM (M270) FOR ECOPHON GEDINA E, CONNECT T24 MAIN RUNNER INSTALLED AT 1800 MM CENTRES

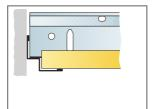


© Ecophon Group

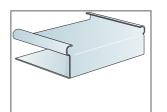
| QUANTITY SPECIFICATION (EXCL. WASTAGE) | |
|---|---------------------|
| | Size, mm 600x600 |
| | |
| 1 Gedina E | 2,8/m² |
| 2 Connect T24 Main runner, installed at 1800 mm centres (max. distance from wall 600 mm, can be extended up to 1200 mm if no live load between Main runner and wall). | 0,56m/m² |
| 3 Connect T24 Cross tee, L=1800 mm | 1,7m/m² |
| 4 Connect T24 Cross tee, L=600 mm | 1,1m/m² |
| 5 Connect Adjustable hanger, installed at 1200 mm centres (max. distance from wall 600 mm) | 0,46/m² |
| 6 Connect Hanger clip | 0,46/m² |
| 7 Connect Angle trim, fixed at 300 mm centres | as required |
| 8 Alt. Connect Shadow-line Trim, fixed c300 | as required |
| Δ Min. overall depth of system, with adjustable hanger: 110 mm, with direct bracket: 60 mm | - |
| δ Min. demounting depth: 120 mm | |
| For luminaire integration in panels use Connect Bridging | - |



See Quantity specification



Straight cut, panel resting on shadow-line trim.

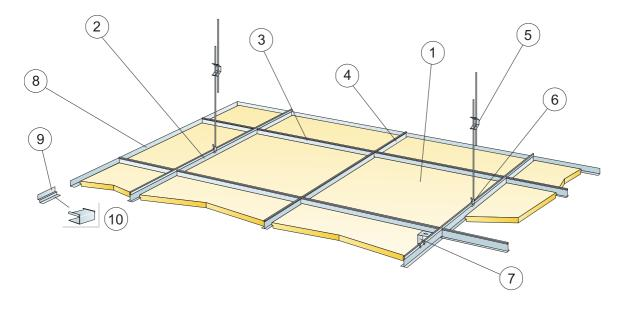


Connect E-plug

Size, mm Max live Min load bearing load [N] capacity (N) 600x600x15 20 160

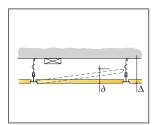
Live load/load bearing capacity

© Saint-Gobain Ecophon AB

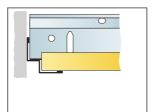


© Ecophon Group

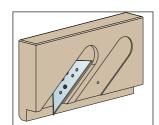
| QUANTITY SPECIFICATION (EXCL. WASTAGE) | | |
|---|-------------|-------------|
| | Size, mm | |
| | 600x600 | 1200x600 |
| 1 Gedina E T15 | 2,8/m² | 1,4/m² |
| 2 Connect T15 Main runner, installed at 1200 mm centres (max. distance from wall 600 mm, can be extended up to 1200 mm if no live load between Main runner and wall). | 0,9m/m² | 0,9m/m² |
| 3 Connect T15 Cross tee, L=1200 mm, installed at 600 mm centres | 1,7m/m² | 1,7m/m² |
| 4 Connect T15 Cross tee, L=600 mm | 0,9m/m² | |
| 5 Connect Adjustable Hanger, installed at 1200 mm centres (max. distance from wall 600 mm) | 0,7/m² | 0,7/m² |
| 6 Connect Hanger Clip (not to be used in swimming hall environments) | 0,7/m² | 0,7/m² |
| 7 For direct installation: Connect Direct Bracket, installed at 1200 mm centres | 0,7/m² | 0,7/m² |
| 8 Connect Angle Trim, fixed at 300 mm centres | as required | as required |
| ? Connect Shadow-line Trim, fixed at 300 mm centres | as required | as required |
| Δ Min. overall depth of system, with adjustable hanger: 110 mm, with direct bracket: 60 mm | - | - |
| δ Min. demounting depth: 120 mm | - | - |
| For luminaire integration in panels use Connect Bridging | - | - |



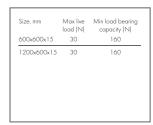
See Quantity specification



Straight cut, panel resting on shadow-line trim.



Cutting tool E



Live load/load bearing capacity